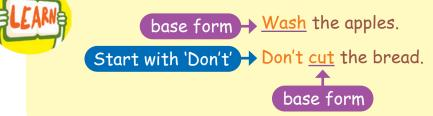


e E-		ample
	resources of animation audio practice	
Ŏ	Unit 7 Are you ready? Text type Description between / in front of / behind / next to / on my right / on my left Image: Second seco	34
Ŏ	Unit 8 Hero of the night Text type Blog entry Verbs + Prepositions Object pronouns	38
Ŏ	Unit 9 Now and before Text type Letter Image: S / am / are Image: Was / were Image: S / am / are Image: S / am / am / are Image: S / am / are Image: S / am / am / are Image: S / am / are Image: S / am / am / are Image: S / am / am / am / am / am / am Image: S / am /	42
	Quiz 3	46
Ŏ	Unit 10 Sleepy student Text type Story Simple past tense: Simple past tense: so regular verbs Simple past tense: so	48
Ŏ	Unit 11 Fun days Text type Story Simple past tense: irregular verbs 1 Verbs + Object pronouns	52
Ŏ	Unit 12 Naughty ninja Text type Email Simple past tense: irregular verbs 2 Simple past tense: Yes / No questions Where / What	56
	Quiz 4	60
(!	Good Common mistakes! 2	62
	Revision 64	68








A. Fill in the blanks with the correct words. Add 'Don't' where necessary.

	cut	make	put	sit	take	wash		
E.g	Make	a choo	colate co	ake.				
1		on the	e desk.					
2.	your hands.							
3.	your finger. Be careful!							
4	the eggs, sugar and milk into a bowl.							
5		an um	nbrella. I	t's rain	ing.			



🕓 Grammar break

B. Complete the steps with 'First' or 'Then' and the correct words.

How to make a Pretzel



Roll the dough.



Cut the dough into pieces.



Make butterfly shapes with the dough.



the oven for

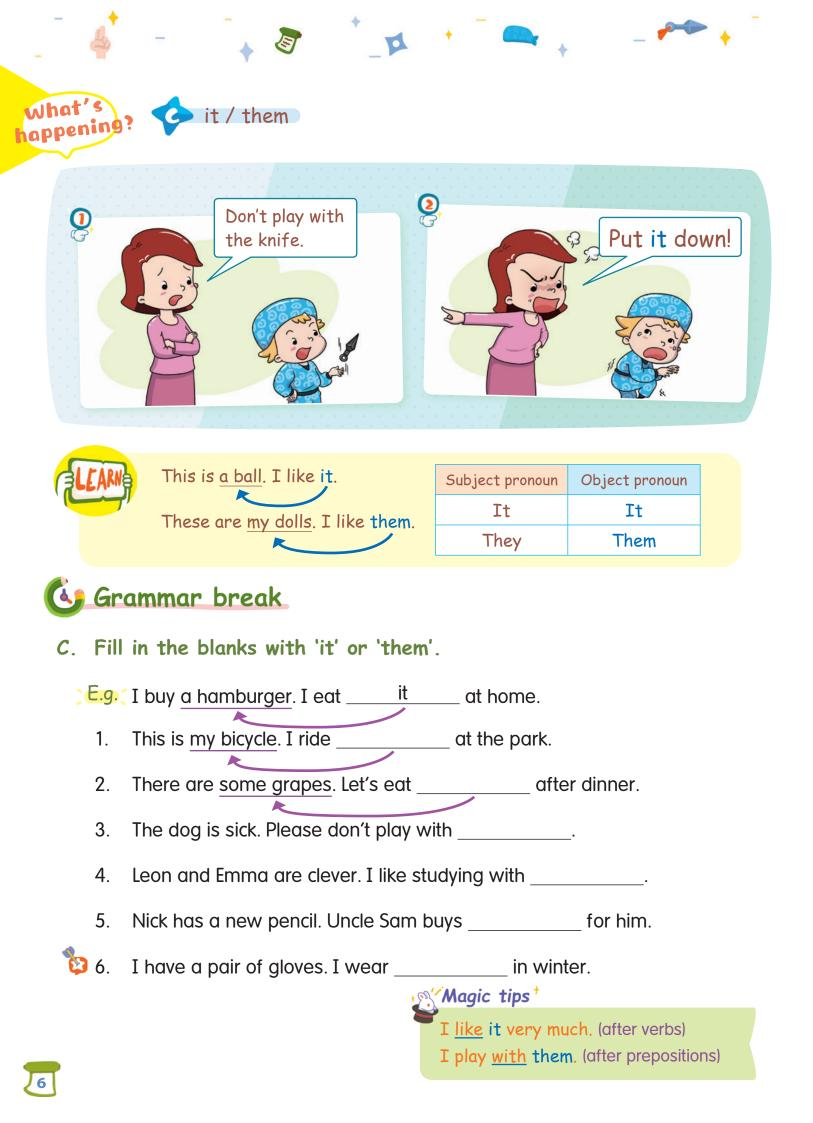
 dough.
 20 minutes.

 E.g.
 First roll
 the dough.

 1.
 the dough into pieces.

 2.
 butterfly shapes with the dough.

 3.
 them into the oven for 20 minutes.





D. Ken is helping his mum make sandwiches. Complete the recipe with the correct words. Use each word ONCE only.

	eat peel put spread	first then it them							
Peanut butter and banana sandwich									
Ingredients: some bread, some peanut butter, some bananas Steps:									
1.	the peanut butter on one slice of bread	d.							
2.	a banana and cut into slices.								
3.	put on the bread with peanut butter.								
4.	another slice of brea on top.	d 5							
5.	it fresh.								
(Everyday grammar)									

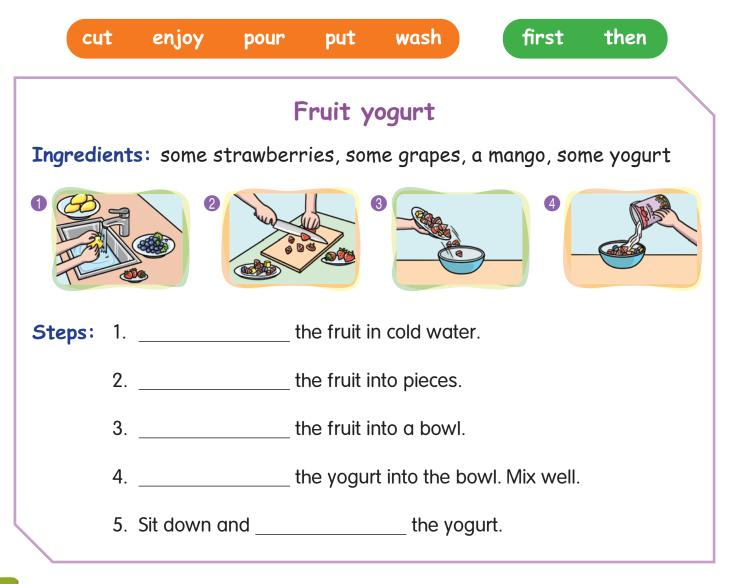
(Units 1-3)

A. Circle the correct words. (10 marks)

- 1. The toy car is fun. Do you like it / them ?
- 2. Your book is on the floor. Put it / them in your school bag.
- 3. Where are my pencils? I can't find it / them in my pencil case.
- 4. I am making a sandwich for you. You can eat it / them at recess.

sample

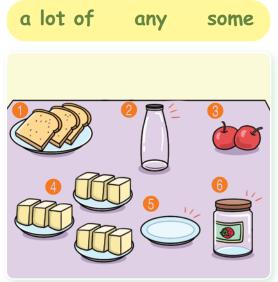
- 5. These fish are beautiful. Let's take a picture of it / them .
- B. Complete the recipe with the correct words. Add 'First' and 'Then' where necessary. (10 marks)



_				sample
6	-	Date :	Mark :	
2				

C. Look at the picture. Fill in the blanks with the correct words. (12 marks)

- 1. There is _____ bread.
- 2. There isn't _____ milk.
- 3. There are _____ apples.
- 4. There _____ butter.
- 5. There _____ tomatoes.
- 6. _____jam.



D. Look at the pictures. Complete the questions and answers. (24 marks)

1. Ken: ______ is _____ pizza?

Staff: It's eleven dollars.

2. Ken: ______ is _____ juice?

Staff: It's eight dollars.

- 3. Ken: ______ are _____ cola?
 - Staff: They're eighteen dollars.
- 4. Ken: _____ mushroom soup?
 - Staff: It's thirteen dollars.

6. Ken: _____

Staff: They're thirty-two dollars.





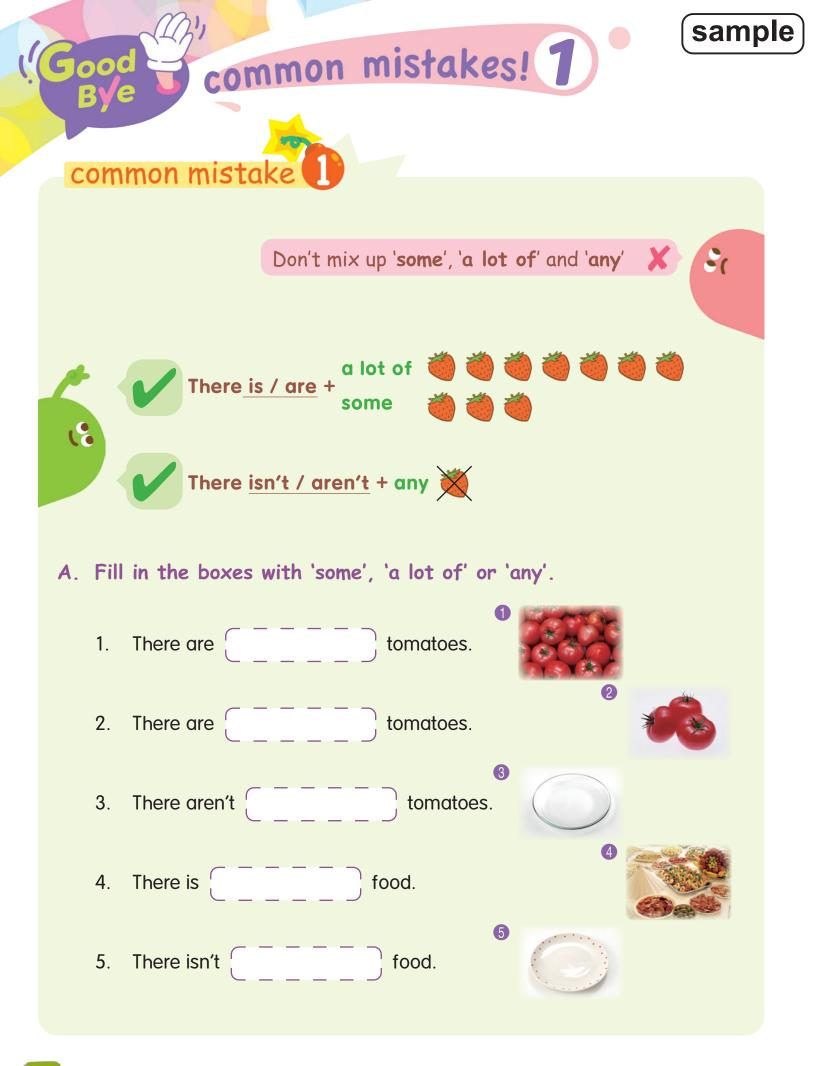














A. Complete the sentences with the correct phrases of quantity. (14 marks)

	bottle	box	can	сир	pack	et	plate	slie	ce
1.	There is a		of	cola.		1	P	2	
2.	Jenny wa	nts two _		of v	water.				
3.	I want thr	ee		of pizza		3		4	
4.	There are			_ French	fries.	5		6	
5.	There is _			noodles					
6.	I'd like		le	emon teo	ם.		0		
7.	How muc	h are		C	hicken	wings	s?		

B. Complete the sentences with 'some', 'a lot of' or 'any' and the correct words. (12 marks)

	cheese	jam	milk	onion	salt	sausage	
1.	There is				1	2	
2.	There isn't		·				salt
3.	There are				3	4	Ø.
4.	There are						
5.	Is there		?		5	6	
6.	There is						